

The Parents' Guide to Google Classroom

What is Google Classroom?

Think of Google Classroom (GC) as your child's digital link to learning.


Teachers use GC to share assignments, homework, newsletters, and much more with students AND parents!

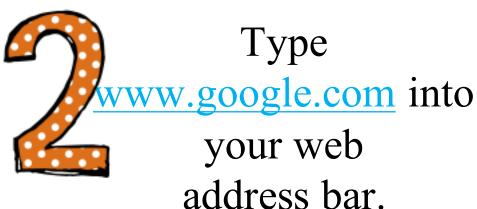






Click on the Google Chrome browser icon.

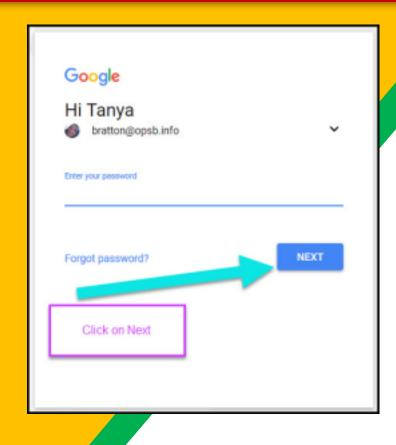






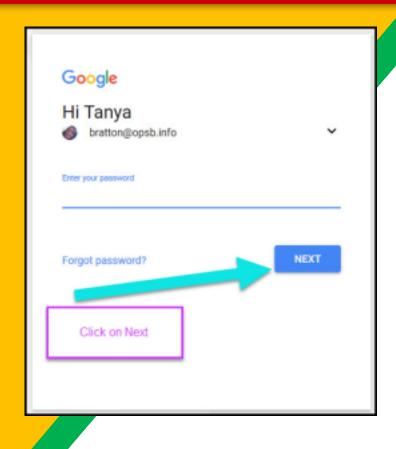


Click on SIGN
IN in the upper
right hand corner
of the browser
window.



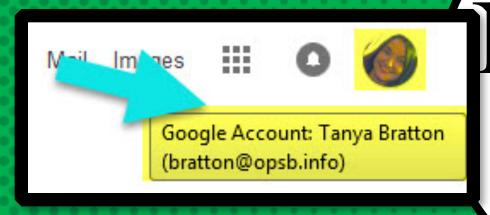


Type in your child's Google Email address & click "next."





Type in your **PASSWORD** & click "next."




Now you'll see that you are signed in to your

that you are signed in to your Google Apps for Education account!

Google Sulle

Click on the 9 squares (Waffle/Rubik's Cube) icon in the top right hand corner to see the Google Suite of Products!



GOOGLE ICONS to

recognize:















CHROME DOCS DRIVE

SLIDES

SHEETS

FORMS CALENDAR















PHOTOS GMAIL

MAPS

KEEP

CLASSROOM MEET

HANGOUTS















CONTACTS **SITES**

CLOUD

CLOUD SEARCH YOUTUBE

NEWS

VAULT



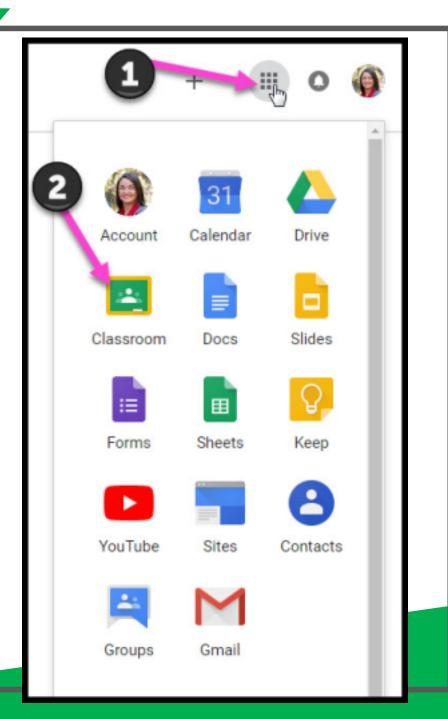
MY ACCOUNT



GROUPS

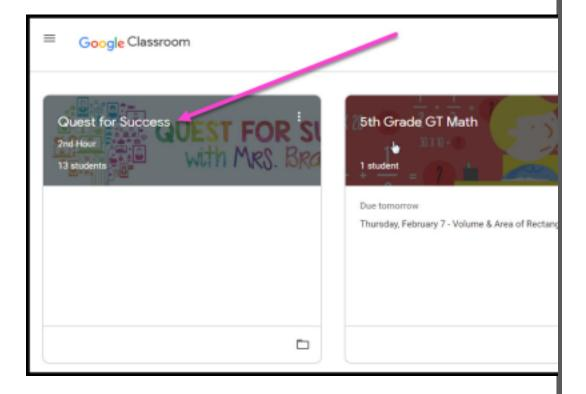


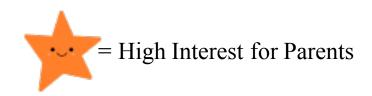
Click on the waffle button and then the Google Classroom icon.





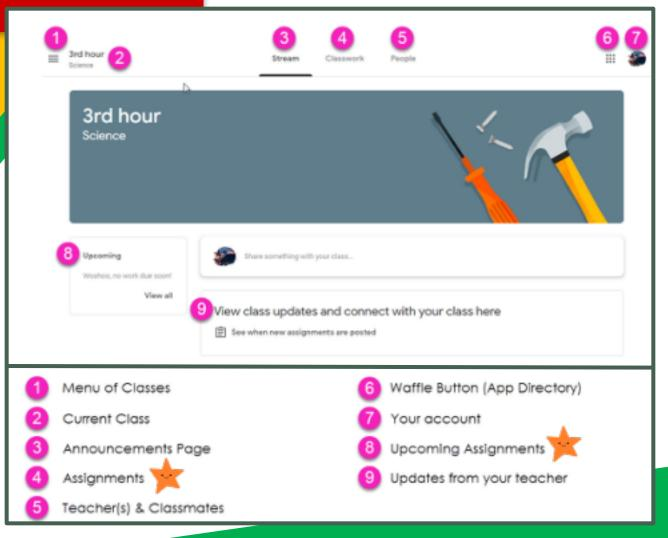
Click on the class you wish to view.







Page tools (Left side)





Assignment details



Vner access

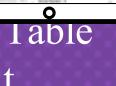















desktop


GOWGLE APPS

allow you to edit Google
assignments from
any device that is connected
to the internet!





questions?



Email me at: wvacca@mohonasen.org